
Please see this
Presentation to
understand how you
can improve your daily
life post laryngectomy.

Developed By
Prothsahan TEAM NGO
Laryngectomy Club Awareness Group

www.prothsahanteam.org



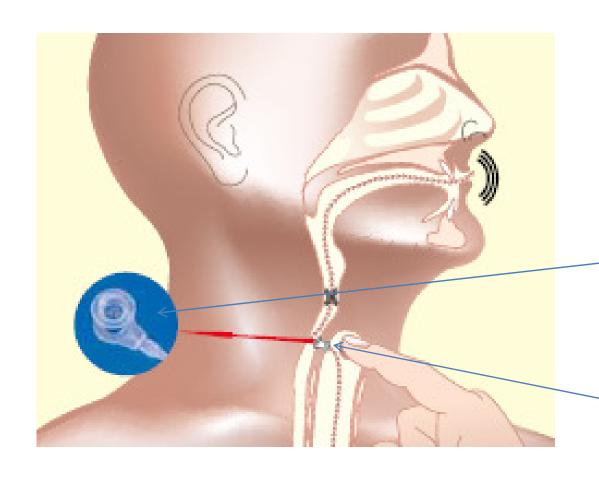
The normal person look like this.



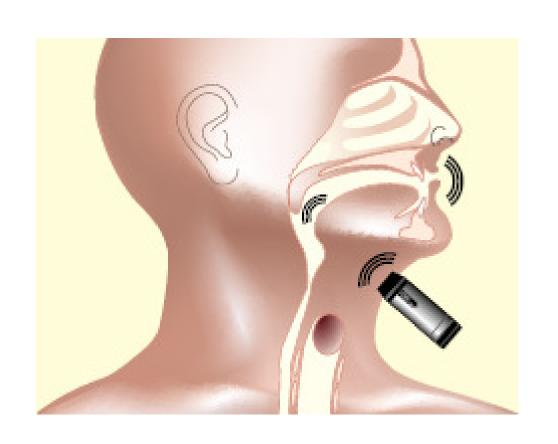
After laryngectomy, one has got a stoma/opening on the mid of neck for breathing.

You have 3 options:


stomach/ esophageal voice is free, you need lot of practice but gives pain in abdomen, can't speak long sentences



Option Second
is the internal Provox
voice prosthesis
Which fith in the wall
of esophegous (food
pipe to stomach) and
trechea (air way to
lungs) . you need
practice.



Third option is to use an external vibrator device, called Trutone Electrolarynx. Which works as external electric larynx. you need practice.



With voice prosthesis
You have to use thumb every time you speak, or take a handfree device attached to it, which is one way valve.





With electrolarynx you will have a electronic voice, little like robot

Thanks !!

If you are capable Please make Donations for others who are not !!

ProthsahanTEAM Raman Trivedi – Jt Sec KB Verma- Ch Coord
 9871009092 9971650508
 Non Government Organization working for Global Warming | Traffic Sense | Head & Neck Cancer
 Visit for more : www.prothsahanteam.org

(All donation are exempted under section 80G of Income Tax India)
 Please consider the environment before printing this e-mail